

Charging and Discharging System Connector for Electric Vehicles CONNECTOR

KW02C Series

(CE and JCS Standard Compliant Products)

MB-0372-2 Jun.2024

RoHS Compliant

ower ance



Powerlance branded EV charging connectors combine durability and highquality performance to provide the industry's most dependable solutions.

CE

KW02C connectors are CHAdeMO compliant and are suitable for both V2H and V2G applications. This product has been designed with the user in mind, with an ergonomic handle and 20% reduction in size, and the weight compared to previous generation KW02 gives the customer a better operating experience. The output rating has been increased to enable faster charging and discharging.

The cable is compatible with JCS certification (Japanese market) and CE certification (European market), and can be installed into products in both regions.

In accordance with CHAdeMO V2H guidelines a self-holding solenoid is used as the locking mechanism. It has its own lock detection system which allows the engagement status to be verified through the EVPS.

Application

Charging and Discharging System for EV (CHAdeMO protocol) (Vehicle to Home, Vehicle to Grid, and other communication systems)

Features

- Compliant with CHAdeMO standard
- Compliant with the EV Charging and Discharging System Guidelines (EVPS-002).
- CE compliant product (IEC62196-3 Compliant, by certification organization TÜV Rheinland)
 Miniaturized design comes with higher rated current.
- Miniaturized design comes with higher rated current.
- Highly reliable design using environmentally withstanding materials
- Lightweight and highly reliable design.

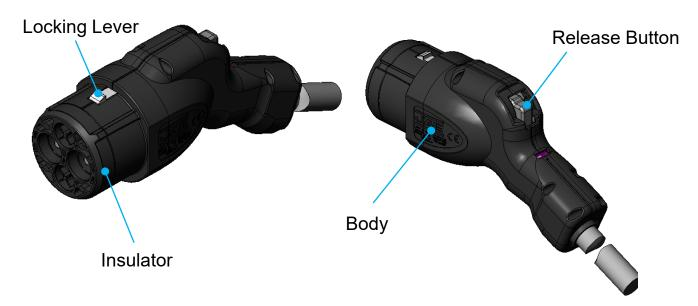
General Specifications

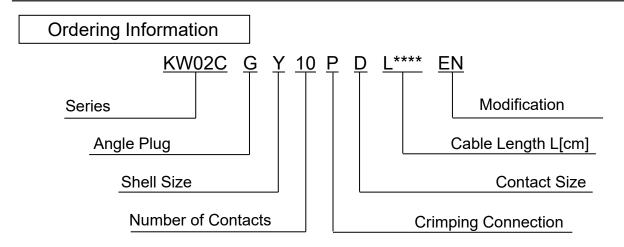
Number of Contacts	Power: 2 pos 12V Power: 1 pos GND: 1 pos Signal: 6 pos	
Rated Current	Power: 37A max. ¹ 12V Power :6.4A Signal: 2A	
Rated Voltage	Power: DC500V 12V Power & Signal: DC16V max	
Insulation Resistance	100 MΩ min. (Apply DC500V between adjacent contacts)	
Dielectric Withstand Voltage	AC3,000V / 1 minute	
Durability	10,000 times	
Insertion Force	100N max.	
Operating Temperature Range ¹	-30°C to +50°C (Rated current: 30A) -30°C to +40°C (Rated current: 37A)	

¹ Rated current is dependent on operating temperature.

Materials and Finishes

Component	Material	Finishing
Body	Environment Resistant Resin	-
Release Button	Environment Resistant Resin	-
Lock Lever	Stainless Steel	-
Insulator	Environment Resistant Resin	-





Part Number List

Part Number	Cable Length	Drawing No.	Specifications	Handling Instructions
KW02CGY10PDL0300EN	3.0m			
KW02CGY10PDL0350EN	3.5m			
KW02CGY10PDL0400EN	4.0m			
KW02CGY10PDL0450EN	4.5m			
KW02CGY10PDL0500EN	5.0m			
KW02CGY10PDL0550EN	5.5m	SJ123562	JACS-40221	JAHL-40221
KW02CGY10PDL0600EN	6.0m			
KW02CGY10PDL0650EN	6.5m			
KW02CGY10PDL0700EN	7.0m			
KW02CGY10PDL0750EN	7.5m	1		
KW02CGY10PDL0800EN	8.0m			

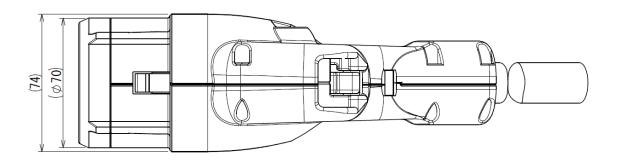
Exclusive tool

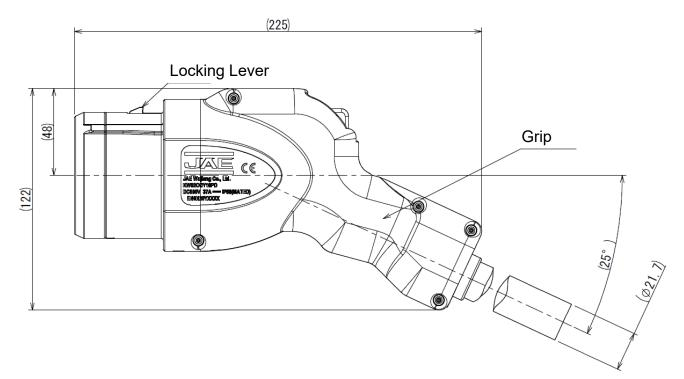
This tool will be used in case of requiring an emergency release of connector and to reset connector after an emergency release.

Please refer to the Emergency Release and Recovery Handling Instructions for emergency release and restoration method.

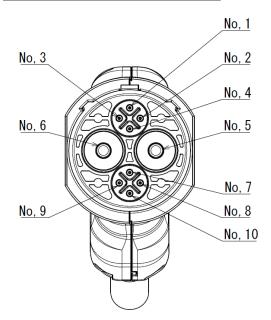
Part Number	Emergency Release and Recovery Handling Instructions	Tool Name
KW02CGY10PDL****EN	JAHL-40221-01	WT-KW02C-1
	JAHL-40221-01	WT-KW02C-2

Outer Dimensions



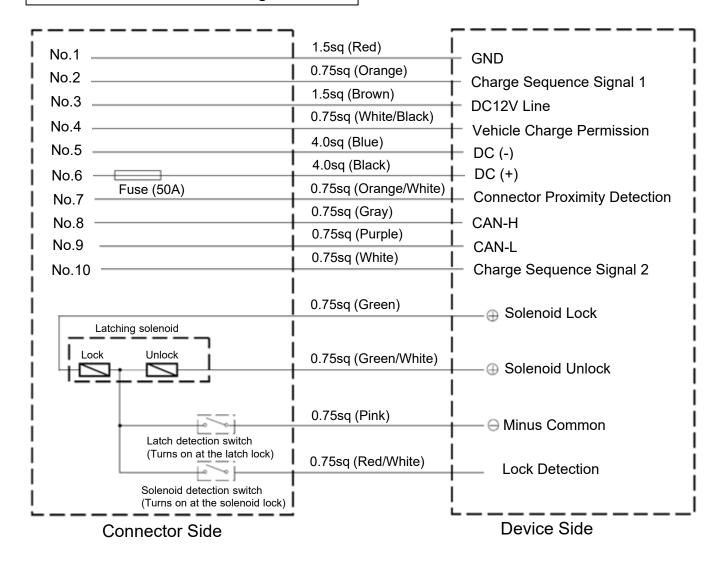


Contact Arrangement



No.	Size	Color
1	1.5sq	Red
2	0.75sq	Orange
3	1.5sq	Brown
4	0.75sq	White / Black
5	4.0sq	Blue
6	4.0sq	Black
7	0.75sq	Orange / White
8	0.75sq	Gray
9	0.75sq	Purple
10	0.75sq	White

Connector Circuit Diagram



Notice:

1. The values specified in this brochure are only for reference. The products and their specifications are subject to change without notice. Contact our sales staff for further information before considering or ordering any of our products. For purchase, a product specification must be agreed upon.

2. Users are requested to provide protection circuits and redundancy circuits to ensure safety of the equipment, and sufficiently review the suitability of JAE's products to the equipment.

The products presented in this brochure are designed for the uses recommended below. We strongly suggest you contact our sales staff when considering use of any of the products in any other way than the recommended applications or for a specific use that requires an extremely high reliability.

1) Applications that require consultation:

(i) Please contact us if you are considering use involving a quality assurance program that you specify or that is peculiar to the industry, such as:

Automotive electrical components, train control, telecommunications devices (mainline), traffic light control, electric power, (ii) We may separately give you our support with a quality assurance program that
 you specify, when you think of a use such as :

Aviation of space equipment, submarine repeaters, nuclear power control systems, medical equipment for life support, etc.

(2) Recommended applications include: Computers, office appliances, telecommunications devices (terminals, mobile units), measuring equipment, audiovisual equipment, home electric appliances, factory automation equipment, etc.

Japan Aviation Electronics Industry, Limited

* The specifications in this brochure are subject to change without notice. Please contact JAE for information.